

Modulating damper actuator for adjusting dampers in technical building installations

- Air damper size up to approx. 4 m²
- Torque motor 20 Nm
- Nominal voltage AC/DC 24 V
- Control modulating 2...10 V
- Position feedback 2...10 V
- with connecting terminals
- PWIS/LABS-compliant according to VDMA

24364

Technical data



Electrical data	Nominal voltage	AC/DC 24 V	
	Nominal voltage frequency	50/60 Hz	
	Nominal voltage range	AC 19.228.8 V / DC 19.228.8 V	
	Power consumption in operation	2 W	
	Power consumption in rest position	0.4 W	
	Power consumption for wire sizing	4 VA	
	Connection supply / control	Terminals 4 mm ² (cable ø410 mm, 4-wire)	
	Parallel operation	Yes (note the performance data)	
Functional data	Torque motor	20 Nm	
	Operating range Y	210 V	
	Input impedance	100 kΩ	
	Position feedback U	210 V	
	Position feedback U note	Max. 1 mA	
	Position accuracy	±5%	
	Direction of motion motor	selectable with switch 0/1	
	Direction of motion note	Y = 0 V: At switch position 0 (ccw rotation) /	
		1 (cw rotation)	
	Manual override	with push-button, can be locked	
	Angle of rotation	Max. 95°	
	Angle of rotation note	can be limited on both sides with adjustable mechanical end stops	
	Running time motor	150 s / 90°	
	Sound power level, motor	45 dB(A)	
	Mechanical interface	Universal shaft clamp reversible 1020 mm	
	Position indication	Mechanical, pluggable	
Safety data	Protection class IEC/EN	III, Safety Extra-Low Voltage (SELV)	
	Power source UL	Class 2 Supply	
	Degree of protection IEC/EN	IP54	
	Degree of protection NEMA/UL	NEMA 2	
	Enclosure	UL Enclosure Type 2	
	EMC	CE according to 2014/30/EU	
	Certification IEC/EN	IEC/EN 60730-1 and IEC/EN 60730-2-14	



afety data	UL Approval	cULus according to UL60730-1A, UL60730-2-14 and CAN/CSA E60730-1 The UL marking on the actuator depends on the production site, the device is UL-compliant in any case
	PWIS/LABS-conformity	According to VDMA 24364 (test class C1) Approved for use in zone II Cleaning with low-pressure plasma treatment
	Hygiene test	According to VDI 6022 Part 1 / SWKI VA 104-01, cleanable and disinfectable, low emission
	Type of action	Туре 1
	Rated impulse voltage supply / control	0.8 kV
	Pollution degree	3
	Ambient humidity	Max. 95% RH, non-condensing
	Ambient temperature	-3050°C [-22122°F]
	Storage temperature	-1040°C [14104°F]
	Servicing	maintenance-free
Weight	Weight	0.90 kg

Safety notes

	 This device has been designed for use in stationary heating, ventilation and air-conditioning systems and must not be used outside the specified field of application, especially in aircraft or in any other airborne means of transport. Outdoor application: only possible in case that no (sea) water, snow, ice, insolation or aggressive gases interfere directly with the device and that it is ensured that the ambient conditions remain within the thresholds according to the data sheet at any time. Only authorised specialists may carry out installation. All applicable legal or institutional installation regulations must be complied with during installation. The device may only be opened at the manufacturer's site. It does not contain any parts that can be replaced or repaired by the user. To calculate the torque required, the specifications supplied by the damper manufacturers concerning the cross-section and the design, as well as the installation situation and the ventilation conditions must be observed. The device contains electrical and electronic components and must not be disposed of as household refuse. All locally valid regulations and requirements must be observed. PWIS/LABS-conformity is guaranteed as long as the packaging is unopened. Once the PWIS/LABS-compliant packaging has been opened, the proper handling of the products is the responsibility of the customer. PWIS/LABS-conformity of unopened products is guaranteed for a period of one year after cleaning, provided they are handled properly, professionally and cleanly. Proof of proper, professional and clean handling is the responsibility of the purchaser. Ensure that the required cleanliness of the products is maintained. Do not touch the products with bare hands. Belimo accepts no liability for the consequences resulting from the contamination of a product caused by the customer.
Product features	
Operating mode	The actuator is connected with a standard control signal of 010 V and drives to the position defined by the control signal. Measuring voltage U serves for the electrical display of the damper position 0100% and as control signal for other actuators.
Simple direct mounting	Simple direct mounting on the damper shaft with a universal shaft clamp, supplied with an anti-rotation device to prevent the actuator from rotating.

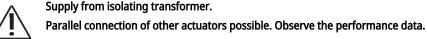


Technical data sheet

SM24A-SR-TP-LA

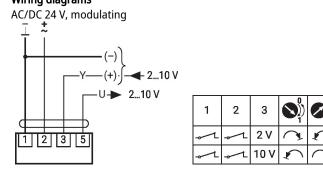
	Manual override	button is pressed or remains locked).	
	Adjustable angle of rotation		
ccessories			
	Electrical accessories	Description	Туре
		Auxiliary switch 1x SPDT add-on	S1A
		Auxiliary switch 2x SPDT add-on	S2A
		Feedback potentiometer 140 Ω add-on	P140A
		Feedback potentiometer 1 kΩ add-on	P1000A
		Feedback potentiometer 10 kΩ add-on	P10000A
		Signal converter voltage/current 100 kΩ 420 mA, Supply AC/DC 24 V	Z-UIC
		Positioner for wall mounting	SGA24
		Positioner for built-in mounting	SGE24
		Positioner for front-panel mounting	SGF24
		Positioner for wall mounting	CRP24-B1
	Mechanical accessories	Description	Туре
		Actuator arm for standard shaft clamp (reversible)	AH-20
		Shaft extension 240 mm ø20 mm for damper shaft ø1221 mm CrNi	AV12-25-I
		Shaft extension 240 mm ø20 mm for damper shaft ø822.7 mm	AV8-25
		Ball joint suitable for damper crank arm KH8	KG8
		Ball joint suitable for damper crank arm KH8 / KH10	KG10A
		Damper crank arm Slot width 8.2 mm, clamping range ø1018 mm	KH8
		Shaft clamp one-sided, clamping range ø826 mm, Multipack 20 pcs.	K-ENSA
		Shaft clamp one-sided, clamping range ø1226 mm, for CrNi shaft	K-ENSA-I
		(INOX), Multipack 20 pcs.	
		Shaft clamp reversible, clamping range ø1020 mm	K-SA
		Anti-rotation mechanism 180 mm, Multipack 20 pcs.	Z-ARS180
		Anti-rotation mechanism 230 mm, Multipack 20 pcs.	Z-ARS230
		Form fit insert 10x10 mm, Multipack 20 pcs.	ZF10-NSA
		Form fit insert 12x12 mm, Multipack 20 pcs.	ZF12-NSA
		Form fit insert 15x15 mm, Multipack 20 pcs.	ZF15-NSA
		Form fit insert 16x16 mm, Multipack 20 pcs.	ZF16-NSA
		Mounting kit for linkage operation for flat installation	ZG-SMA
		Position indicator, Multipack 20 pcs.	Z-PI
		Baseplate extension for SMA to SM/AM/SMD24R	Z-SMA

Electrical installation



Supply from isolating transformer.

Wiring diagrams





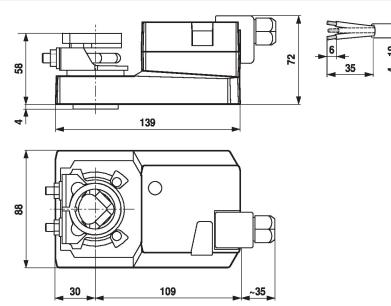
Dimensions

Spindle length

	Min. 48
	Min. 20 mm [0.75"]

Clamping range

	OI		$\mathbf{\nabla}\mathbf{I}$
	1020	≥10	≤20
CrNi (INOX)	1220	≥10	≤20



When using a round shaft made of CrNi (INOX): ø12...20 mm