

Damper actuator for adjusting dampers in technical building installations

- Air damper size up to approx. 8 m<sup>2</sup>
- Torque motor 40 Nm
- Nominal voltage AC 100...240 V
- Control Open/close (unsuitable for 3-point controls)
- PWIS/LABS-compliant according to VDMA 24364



Technical data		
Electrical data	Nominal voltage	AC 100240 V
	Nominal voltage frequency	50/60 Hz
	Nominal voltage range	AC 85265 V
	Power consumption in operation	5 W
	Power consumption in rest position	2.5 W
	Power consumption for wire sizing	9 VA
	Connection supply / control	Cable 1 m, 3x 0.75 mm²
	Parallel operation	Yes (note the performance data)
Functional data	Torque motor	40 Nm
	Direction of motion motor	selectable with switch 0 (ccw rotation) / 1 (cw rotation)
	Manual override	with push-button, can be locked
	Angle of rotation	Max. 95°
	Angle of rotation note	can be limited on both sides with adjustable mechanical end stops
	Running time motor	150 s / 90°
	Sound power level, motor	45 dB(A)
	Mechanical interface	Universal shaft clamp reversible 1226.7 mm
	Position indication	Mechanical, pluggable
Safety data	Protection class IEC/EN	II, reinforced insulation
	Protection class UL	II, reinforced insulation
	Degree of protection IEC/EN	IP54
	Degree of protection NEMA/UL	NEMA 2
	Enclosure	UL Enclosure Type 2
	EMC	CE according to 2014/30/EU
	Low voltage directive	CE according to 2014/35/EU
	Certification IEC/EN	IEC/EN 60730-1 and IEC/EN 60730-2-14
	UL Approval	cULus according to UL60730-1A, UL60730-2-14 and CAN/CSA E60730-1 The UL marking on the actuator depends on
		the DL marking on the actuator depends on the production site, the device is UL-complian in any case

PWIS/LABS-conformity

According to VDMA 24364 (test class C1)

Cleaning with low-pressure plasma treatment

Approved for use in zone II



## Technical data sheet

#### **Technical data** Safety data Hygiene test According to VDI 6022 Part 1 / SWKI VA 104-01, cleanable and disinfectable, low emission Type of action Type 1 Rated impulse voltage supply / control 2.5 kV Pollution degree 3 Ambient humidity Max. 95% RH, non-condensing -30...50°C [-22...122°F] Ambient temperature -10...40°C [14...104°F] Storage temperature Servicing maintenance-free

#### Safety notes



Weight

Weight

 This device has been designed for use in stationary heating, ventilation and air-conditioning systems and must not be used outside the specified field of application, especially in aircraft or in any other airborne means of transport.

1.6 kg

- Outdoor application: only possible in case that no (sea) water, snow, ice, insolation or
  aggressive gases interfere directly with the device and that it is ensured that the ambient
  conditions remain within the thresholds according to the data sheet at any time.
- · Caution: Power supply voltage!
- Only authorised specialists may carry out installation. All applicable legal or institutional installation regulations must be complied with during installation.
- The device may only be opened at the manufacturer's site. It does not contain any parts that can be replaced or repaired by the user.
- · Cables must not be removed from the device.
- To calculate the torque required, the specifications supplied by the damper manufacturers
  concerning the cross-section and the design, as well as the installation situation and the
  ventilation conditions must be observed.
- The device contains electrical and electronic components and must not be disposed of as household refuse. All locally valid regulations and requirements must be observed.
- PWIS/LABS-conformity is guaranteed as long as the packaging is unopened. Once the PWIS/LABS-compliant packaging has been opened, the proper handling of the products is the responsibility of the customer. PWIS/LABS-conformity of unopened products is guaranteed for a period of one year after cleaning, provided they are handled properly, professionally and cleanly. Proof of proper, professional and clean handling is the responsibility of the purchaser. Ensure that the required cleanliness of the products is maintained. Do not touch the products with bare hands. Belimo accepts no liability for the consequences resulting from the contamination of a product caused by the customer.

#### **Product features**

**Simple direct mounting** Simple direct mounting on the damper shaft with a universal shaft clamp, supplied with an anti-rotation device to prevent the actuator from rotating.

**Manual override** Manual override with push-button possible (the gear train is disengaged for as long as the button is pressed or remains locked).

Adjustable angle of rotation Adjustable angle of rotation with mechanical end stops.

### Accessories

Electrical accessories	Description	Туре	
	Auxiliary switch 1x SPDT add-on	S1A	
	Auxiliary switch 2x SPDT add-on	S2A	







## **Accessories**

	Description	Туре
	Feedback potentiometer 140 $\Omega$ add-on Feedback potentiometer 1 k $\Omega$ add-on	
	Feedback potentiometer 10 kΩ add-on	P10000A
Mechanical accessories	Description	Туре
	Actuator arm for standard shaft clamp	AH-GMA
	Ball joint suitable for damper crank arm KH8 / KH10	KG10A
	Damper crank arm Slot width 8.2 mm, clamping range ø1425 mm	KH10
	Anti-rotation mechanism 230 mm, Multipack 20 pcs.	Z-ARS230
	Mounting kit for linkage operation for flat installation	ZG-GMA
	Baseplate extension for GMA to GM	Z-GMA
	Position indicator, Multipack 20 pcs.	Z-PI

### **Electrical installation**



## **Caution: Power supply voltage!**

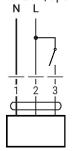
Parallel connection of other actuators possible. Observe the performance data.

## Wire colours:

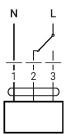
- 1 = blue
- 2 = brown
- 3 = white

### Wiring diagrams

AC 230 V, open/close



AC 230 V, open/close (two-wire)

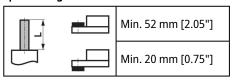


1	2	3		
~L	⊸~L		<b>(1)</b>	$\supset$
⊸_L	⊸~L	⊸_L	<b>(</b>	<b>(1)</b>
⊸~L		⊸~L		<b>1</b>



# **Dimensions**

# Spindle length



# Clamping range

