






5-year warranty



Technical data

Functional data

Valve Size	3" [80]
Fluid	chilled or hot water, up to 60% glycol, steam
Fluid Temp Range (water)	32350°F [0176°C]
Fluid Temp Range (steam)	32338°F [0170°C]
Body Pressure Rating	ANSI Class 125, up to 175 psi below 150°F
Flow characteristic	equal percentage
Servicing	repack/rebuild kits available
Rangeability Sv	91:1
Max Differential Pressure (Steam)	50 psi [345 kPa]
Flow Pattern	2-way
Leakage rate	ANSI Class III
Controllable flow range	stem up - open A – AB
Cv	90
Maximum Inlet Pressure (Steam)	100 psi [690 kPa]
ANSI Class	125
Body pressure rating note	up to 175 psi below 150°F
Valve body	Cast iron - ASTM A126 Class B
Valve plug	Stainless steel
Stem seal	NLP EPDM (no lip packing)
Seat	Stainless steel AISI 316
Pipe connection	125 lb flanged
Non-Spring	EVB(X)

Safety notes



Electronic fail-safe

Suitable actuators

Materials

WARNING: This product can expose you to lead which is known to the State of California to cause cancer
and reproductive harm. For more information go to www.p65warnings.ca.gov

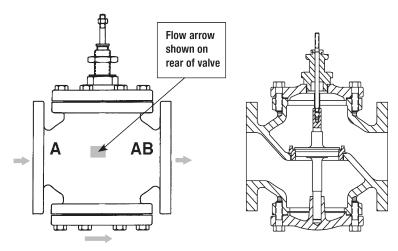
AVKB(X)

- The valve has been designed for use in stationary heating, ventilation and air-conditioning systems and
 must not be used outside the specified field of application, especially in aircraft or in any other airborne
 means of transport.
- Only authorised specialists may carry out installation. All applicable legal or institutional installation regulations must be complied during installation.
- The valve does not contain any parts that can be replaced or repaired by the user.
- When determining the flow rate characteristic of controlled devices, the recognised directives must be observed.

Product features

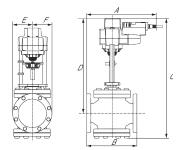


Flow/Mounting details

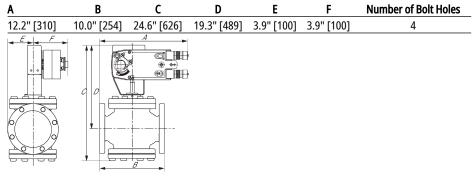


Dimensions


Dimensional drawings



EVB, EVX, RVB, RVX



AFB, AFX



AVKB, AVKX

A	В	С	D	E	F	Number of Bolt Holes
12.2" [310]	10.0" [254]	24.6" [626]	19.3" [489]	3.9" [100]	3.9" [100]	4

G680CS

Modulating, Non-Spring Return, Linear, 24 V, for DC 2...10 V or 4...20 mA







Techr	וכאו	d ata
16011	ша	uala

Electrical data	Nominal voltage	AC/DC 24 V		
	Nominal voltage frequency	50/60 Hz		
	Power consumption in operation	5 W		
	Power consumption in rest position	1.5 W		
	Transformer sizing	7.5 VA (class 2 power source)		
	Electrical Connection	18 GA plenum cable, 3 ft [1 m], with 1/2" conduit connector, degree of protection NEMA 2 / IP54		
	Overload Protection	electronic throughout full stroke		
	Electrical Protection	actuators are double insulated		
Functional data	Actuating force motor	560 lbf [2500 N]		
	Operating range Y	210 V		
	Operating range Y note	420 mA w/ ZG-R01 (500 Ω , 1/4 W resistor)		
	Input Impedance	100 k Ω for 210 V (0.1 mA), 500 Ω for 420 mA		
	Position feedback U	210 V		
	Direction of motion motor	selectable with switch 0/1		
	Manual override	5 mm hex crank (3/16" Allen), supplied		
	Stroke	2" [50 mm]		
	Running Time (Motor)	90 s, constant, independent of load		
	Running time motor note	constant, independent of load		
	Noise level, motor	60 dB(A)		
	Position indication	Mechanically, with pointer		
Safety data	Degree of protection IEC/EN	IP54		
	Degree of protection NEMA/UL	NEMA 2 UL Enclosure Type 2		
	Agency Listing	cULus acc. to UL60730-1A/-2-14, CAN/CSA E60730-1:02, CE acc. to 2014/30/EU and 2014/35/EU; Listed to UL 2043 - suitable for use in air plenums per Section 300.22(c) of the NEC and Section 602.2 of the IMC		
	Quality Standard	ISO 9001		
	Ambient temperature	-22122°F [-3050°C]		
	Storage temperature	-40176°F [-4080°C]		
	Ambient humidity	max. 95% r.H., non-condensing		
	Servicing	maintenance-free		
Weight	Weight	5.73 lb [2.6 kg]		
Materials	Housing material	Die cast aluminium and plastic casing		

Safety notes





- PVC W'Shld for GV w/UGLK (GM)
- Battery Back Up System for SY(7~10)-110
- 120 to 24 VAC, 40 VA transformer.
- 50% voltage divider kit (resistors with wires).
- PC Tool computer programming interface, serial port.

Electrical installation

> INSTALLATION NOTES

Actuators may also be powered by 24 VDC.

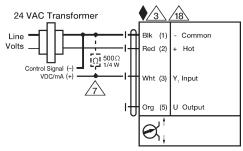
 Δ A 500 Ω resistor (ZG-R01) converts the 4...20 mA control signal to 2...10 V.

Actuators with plenum cable do not have numbers; use color codes instead.

Meets cULus requirements without the need of an electrical ground connection.

/ Warning! Live Electrical Components!

During installation, testing, servicing and troubleshooting of this product, it may be necessary to work with live electrical components. Have a qualified licensed electrician or other individual who has been properly trained in handling live electrical components perform these tasks. Failure to follow all electrical safety precautions when exposed to live electrical components could result in death or serious injury.



VDC / 4 to 20 mA