

2-way, Characterized Control Valve, Stainless Steel Ball and Stem





Type overview			
Туре			DN
3215HT290			15
Fechnical data			
Fu	Functional data	Valve size [mm]	0.5" [15]
		Fluid	high temperature hot water/low pressure steam, up to 60% glycol
		Fluid Temp Range (water)	60266°F [16130°C]
		Fluid Temp Range (steam)	250°F [120°C]
		Body Pressure Rating	600 psi
		Close-off pressure Δps	200 psi
		Flow characteristic	equal percentage
		Pipe connection	Internal thread NPT (female)
			maintenance-free
		Max Differential Pressure (Steam)	15 psi
		Flow Pattern	2-way
		Leakage rate	0%
		Controllable flow range	75°
		Cv	2.9
		Maximum Inlet Pressure (Steam)	15 psi
	Materials	Valve body	Nickel-plated brass (DZR) P-CuZn35Pb2
		Stem	stainless steel
		Stem seal	Vition O-ring
		Seat	ETFE
		Characterized disc	ETFE
		O-ring	EPDM (lubricated)
		Ball	stainless steel
Suit	table actuators	Non Fail-Safe	TR LRB(X)

Safety notes



Spring

• WARNING: This product can expose you to lead which is known to the State of California to cause cancer and reproductive harm. For more information go to www.p65warnings.ca.gov

TFRB(X)



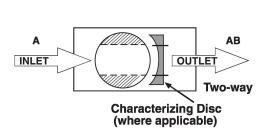
Product features

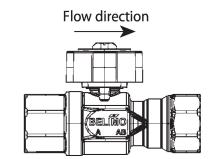
Application

This valve is typically used in air handling units on heating or cooling coils, and fan coil unit heating or cooling coils. Some other common applications include unit ventilators, VAV box reheat coils and bypass loops. This valve is suitable for use in a hydronic system with variable flow.

This valve is designed to fit in compact areas where on/off, floating point and modulating control is required using 24 VAC.

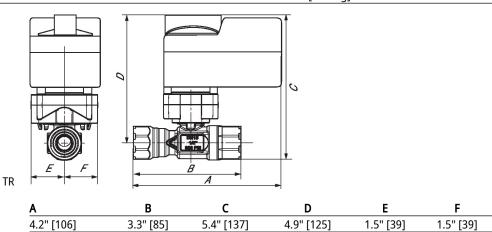
Flow/Mounting details

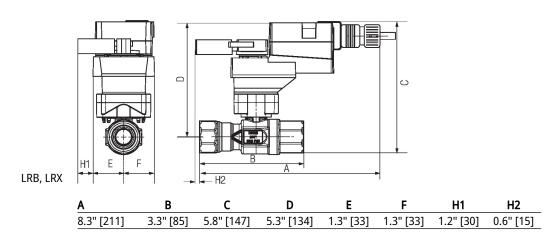




Dimensions

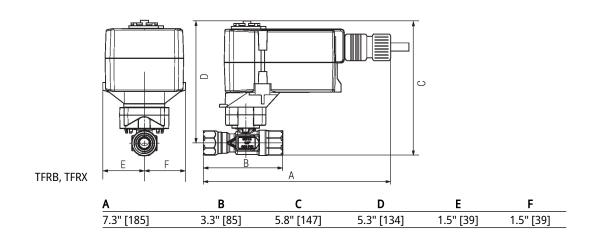
Туре	DN	Weight
B215HT290	15	0.62 lb [0.28 kg]







Dimensions





On/Off, Floating point, Non fail-safe, 24 V







echnical data			
Electrical data	Nominal voltage	AC/DC 24 V	
	Nominal voltage frequency	50/60 Hz	
	Nominal voltage range	AC 19.228.8 V / DC 21.628.8 V	
	Power consumption in operation	1.5 W	
	Power consumption in rest position	0.2 W	
	Transformer sizing	2.5 VA	
	Electrical Connection	18 GA plenum cable, 3 ft [1 m], with 1/2" NPT conduit connector	
	Overload Protection	electronic thoughout 090° rotation	
	Electrical Protection	actuators are double insulated	
Functional data	Direction of motion motor	selectable with switch 0/1	
	Manual override	external push button	
	Angle of rotation	90°	
	Angle of rotation note	adjustable with mechanical stop	
	Running Time (Motor)	90 s / 90°	
	Noise level, motor	35 dB(A)	
	Position indication	Mechanical, pluggable	
Safety data	Power source UL	Class 2 Supply	
	Degree of protection IEC/EN	IP54	
	Degree of protection NEMA/UL	NEMA 2	
	Enclosure	UL Enclosure Type 2	
	Agency Listing	cULus acc. to UL60730-1A/-2-14, CAN/CSA E60730-1:02, CE acc. to 2014/30/EU	
	Quality Standard	ISO 9001	
	UL 2043 Compliant	Suitable for use in air plenums per Section 300.22(C) of the NEC and Section 602 of the IMC	
	Ambient humidity	Max. 95% RH, non-condensing	
	Ambient temperature	-22122°F [-3050°C]	
	Storage temperature	-40176°F [-4080°C]	
	Servicing	maintenance-free	
Weight	Weight	1.3 lb [0.59 kg]	
Materials	Housing material	Galvanized steel and plastic housing	

Footnotes †Rated Impulse Voltage 800V, Type action 1.B, Control Pollution Degree 3.



Accessories

Electrical accessories	Description	Туре
	Battery backup system, for non-spring return models	NSV24 US
	Battery, 12 V, 1.2 Ah (two required)	NSV-BAT
	Auxiliary switch 1x SPDT add-on	S1A
	Auxiliary switch 2x SPDT add-on	S2A
	P140A GR	
	Feedback potentiometer 1 kΩ add-on, grey	P1000A GR
	Feedback potentiometer 10 kΩ add-on, grey	P10000A GR
	Feedback potentiometer 2.8 kΩ add-on, grey	P2800A GR
	Feedback potentiometer 500 Ω add-on, grey	P500A GR
	Feedback potentiometer 5 k Ω add-on, grey	P5000A GR

Electrical installation

INSTALLATION NOTES

A Provide overload protection and disconnect as required.

Actuators may be connected in parallel. Power consumption and input impedance must be observed.

Actuators may also be powered by DC 24 V.

Actuators Hot wire must be connected to the control board common. Only connect common to neg. (-) leg of control circuits. Terminal models (-T) have no-feedback.

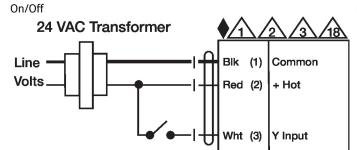
Actuators with plenum cable do not have numbers; use color codes instead.

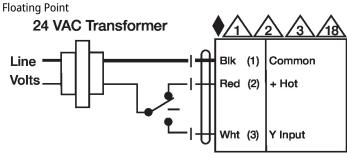
 $\label{lem:meets} \mbox{Meets cULus requirements without the need of an electrical ground connection.}$

Warning! Live electrical components!

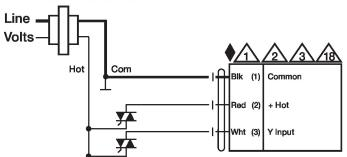
During installation, testing, servicing and troubleshooting of this product, it may be necessary to work with live electrical components. Have a qualified licensed electrician or other individual who has been properly trained in handling live electrical components perform these tasks. Failure to follow all electrical safety precautions when exposed to live electrical components could result in death or serious injury.

Wiring diagrams





24 VAC Transformer



Floating Point - Triac Sink
24 VAC Transformer

